

Article

Effects of Mechanical Site Preparation on Microsite Availability and Growth of Planted Black Spruce in Canadian Paludified Forests

Mohammed Henneb^{1,*}, Osvaldo Valeria¹, Nelson Thiffault^{1,2}, Nicole J. Fenton¹ and Yves Bergeron¹

- ¹ Institut de Recherche sur les Forêts (IRF), Université du Québec en Abitibi-Témiscamingue, 445 boul. de l'Université, Rouyn-Noranda, QC J9X 5E4, Canada
- ² Natural Resources Canada, Canadian Forest Service, Canadian Wood Fibre Centre, 1055 rue du PEPS, P.O. Box 10380, Stn Sainte Foy, QC G1V 4C7, Canada
- * Correspondence: mohammed.henneb@uqat.ca

Received: 8 July 2019; Accepted: 5 August 2019; Published: 8 August 2019



Abstract: Low productivity caused by paludification in some parts of the closed black spruce (Picea mariana (Mill.) B.S.P) dominated boreal forest threatens the provision of ecosystem services, including wood fiber production. The accumulation, over time, of organic matter in paludified soils leads to an anaerobic environment that reduces microbial activity, decelerates decomposition of organic matter, and generates nutrient-poor microsites for regeneration. Consequently, it results in significant impacts on site productivity. Considering its ability to disturb the soil, mechanical site preparation (MSP) is viewed as a potential treatment that can help restore productivity of paludified sites following harvesting. We conducted a field experiment to verify if (1) the availability of microsites conducive to reforestation varies with MSP, microtopography (slope and aspect) and initial OLT conditions; (2) the growth of planted seedlings depends on the intensity of mechanical disturbance of the organic layer, type of microsite, planting density, presence of Ericaceae, and the planting position and depth; (3) there are direct and indirect causal relationships between microsites availability after MSP, OLT, microtopography, planting quality and seedlings growth; and (4) if mechanical site preparation and microsite type exposed affect the Ericaceae cover after planting. Our results confirmed that MSP is effective in establishing conditions that permit a productive regeneration cohort on these paludified sites. To ensure successful establishment of plantations on these sites, it is necessary, however, to distinguish between those that are slightly or moderately paludified from those that are highly paludified, as treatment effectiveness of different MSP types depends on organic layer thickness. Our results also show that preference should be given to some microsite types as clay and mixed-substrate microsites for planting to ensure sufficient availability of water and nutrients for seedlings.

Keywords: mechanical site preparation; microsite; reforestation; productivity; competition

1. Introduction

Forests dominated by black spruce (*Picea mariana* (Mill.) B.S.P) occupy a large portion of the boreal biome of northeastern Canada, and are an important source of wood for the lumber, and pulp and paper industries [1]. In addition to their economic role, black spruce-dominated forests play key ecological functions, for example as a significant carbon sink [2]; however, the low productivity caused by paludification in some parts of this ecosystem threatens the provision of ecosystem services [3,4]. Paludification is a natural phenomenon characterized by an accumulation, over time, of organic layers



(from top to bottom: fibric, mesic, humic) above the mineral soil [5,6]. Consequently, paludified soils have an organic layer thickness that exceeds 40 cm, and in some cases, 100 cm [7].

On the Clay Belt of northeastern Canada, the long fire interval permits the accumulation of thick organic layers in this region [8,9] and the relatively cold climate and poorly drained soils [10] leads to an anaerobic soil environment that reduces microbial activity and decomposition of organic matter [8,9,11]. The resulting gradual accumulation of organic matter is often associated with *Sphagnum* species on the forest floor [12], leading in the long run to nutrient-poor microsites for regeneration [13,14], An abundance of such microsites contributes to reduced growth of trees, both mature and regenerating [15], with significant impact on site productivity.

Successful establishment and growth of conifer plantations on paludified sites depends on the type of microsite, the microtopography, the presence of competing species (notably ericaceous shrubs) and the quality of planting (planting position, seedling verticality, planting depth) [16–18]. The effect of planting quality on seedling growth has not been fully documented in paludified sites; this knowledge is necessary to ensure stand resilience in these ecosystems. For example, microtopography is expected to have significant effects on the availability of microsites following mechanical soil preparation (MSP), as well as on microclimate and environmental conditions at the seedling level [7]. Moreover, ericaceous shrubs are significant competitors for soil resources [19]; they can impair the successful establishment of conifers and delay the growth and survival of planted seedlings [20]. Soil disturbance through MSP, such as scarification [21], appears effective in reducing the negative effect of ericaceous competition on seedling growth. However, microsites created by scarification are quickly re-invaded by ericaceous plants [19]; therefore, the beneficial impact of the treatment can be short term. Given that thick organic layers favor the vegetative reproduction of ericaceous species [22,23], it is important to verify how MSP impacts ericaceous re-colonization of disturbed paludified sites.

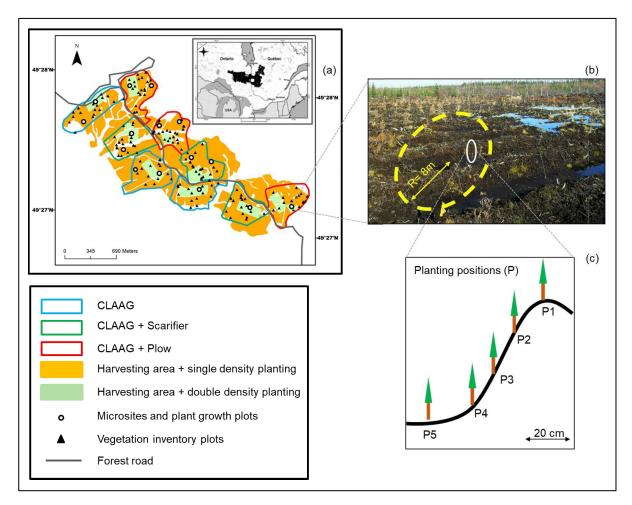
The thickness of the organic layer may affect the establishment of planted seedlings, even after MSP [7,24]. MSP through light or intense scarification appears to be effective in reducing organic layer thickness and competing plant cover while creating microsites that are conducive to good rooting [25,26]. MSP has mixed effects on the availability of nutrients for regeneration, apparently depending on the treatment used and the extent of disturbance [17,27]. However, little information is available about the types of microsites created by MSP on paludified sites. Such knowledge is needed to assess the potential for silvicultural treatments to maintain or increase productivity on sites subjected to paludification and to identify microsites that should be favored during planting.

Our objectives were thus: (1) to assess how mechanical disturbances caused by three post-harvest MSP treatments (scarification with several parallel passes; plowing with two perpendicular passes, and no MSP as a control) affect microsite type availability in paludified areas; (2) to determine how the three treatments and the microsites thus created affect the growth of planted seedlings; (3) to assess how the organic layer thickness (OLT), presence of Ericaceae, microtopography and quality of planting affect the success of seedling establishment; and (4) to identify the possible relationships among MSP treatment, type of microsite exposed, and the presence of post-planting Ericaceae [18,28] on long-term forest productivity [29,30]. To these ends, we established an experimental design to test the following hypotheses: (1) the availability of microsites conducive to reforestation varies with MSP, microtopography (slope and aspect) and initial OLT conditions; (2) the growth of planted seedlings depends on the intensity of mechanical disturbance of the organic layer, type of microsite, planting density, presence of Ericaceae, and the planting position and depth [18]; (3) there are direct and indirect causal relationships between microsites availability after MSP, OLT, microtopography, planting quality and seedling growth; and (4) mechanical site preparation and microsite type exposed affect the Ericaceae cover after planting.

2. Materials and Methods

2.1. Study Site and Experimental Design

The study was located about 80 km northeast of the village of Villebois (49°06' N, 79°08' W), within the spruce-moss bioclimatic domain of Quebec, Canada [31] (Figure 1), more specifically in the most northerly portion of the Clay Belt (which corresponds to the distal margin of the final Cochrane surge) [32]. The clay soil is associated with extensive peatlands and topography is relatively flat. The average annual temperature is 0.1 °C and the average annual precipitation is 782 mm [33]. Black spruce and jack pine (*Pinus banksiana* Lamb.) dominate forest composition, accounting for 79% and 16%, respectively, of the forest cover, followed by trembling aspen (*Populus tremuloides* Michx), tamarack (*Larix laricina* [Du Roi] K. Koch), balsam fir (*Abies balsamea* [L.] Miller) and white birch (*Betula papyrifera* Marshall) [34]. The forest floor is covered with Sphagnum species (*Sphagnum capillifolium, Sphagnum russowii, Sphagnum angustifolium*), feather mosses (mainly *Pleurozium schreberi* [Brid.] Mitten) and shrubs (mainly Ericaceae such as Kalmia angustifolia L. and *Rhododendron groenlandicum* (Oeder) Kron & Judd) [4,35].



FFjarren. 1. (19) Lbesation of the satudy area (if 1986) adiatribution of the sail kicultural treatments (saraful 10 gasige around advance geowth (CLANO), without meet and stile preparation (NSPP) CLANO ++ scarifier CLANO + polowing), distribution of microstic and print boom proparation (NSPP) CLANO ++ over the nine manine around advance geometry of the saturation of th

2.2. Data Collection

In summer 2014 and summer 2015 (the second and third growing seasons after planting), we measured the height (cm) and ground-level diameter (mm) of 600 black spruce seedlings in the 15 sampling plots (40 seedlings per plot) (Figure 1a,b). Sampling plots were distributed to include both classes of paludification (low to moderate, and high paludification) (Supplementary Material). Five seedlings (two in CLAAC, two in CLAAC, the planting and area in CLAAC, the second s

We marked off nine cut-blocks averaging 32 ha each. The cut-blocks were harvested in the fall of 2010 using careful logging around advance growth (CLAAG, or *Coupe avec Protection de la Régénération et des Sols* (CPRS) in Quebec [36]). In the summer of 2011, each cut-block was systematically sampled for organic layer thickness at intervals of 20 m with a graduated probe, along eight parallel geo-referenced transects that were about 400 m long and 20 m apart, and oriented perpendicular to the logging trails. Microtopographical variables (slope and aspect [North, East, South, West, NE, NW, SE, SW]) were obtained from the Digital Terrain Model (DTM) (1 m resolution) derived from Lidar available data using ArcGIS software [37]. Post-harvest OLT of in the plots varied between 0 and 100 cm.

In the fall of 2011, six of the nine cut-blocks underwent mechanical site preparation. Three of the six were treated by plowing (two perpendicular passes) using a custom forest plow, and three were treated by disc trenching (parallel passes) using a T26 scarifier (Bracke Forest AB, Bräcke, Sweden). The three remaining cut-blocks served as controls, i.e., CLAAG but no mechanical preparation (Figure 1). During the summer of 2012, the sector was planted and each cut-block had two initial densities: single (2200 stems per ha) and double (5000 stems per ha) (Figure 1). All cut-blocks were planted with black spruce seedlings (initial average height = 20 cm) that had been produced in containers of 45 cells with a 110 cm³ volume. During summer 2014, 15 circular sampling plots (5 per treatment), each having a radius of 8 m, were located in the cut-blocks in order to identify the availability of regeneration microsites and monitor seedling growth (Figure 1).

2.2. Data Collection

In summer 2014 and summer 2015 (the second and third growing seasons after planting), we measured the height (cm) and ground-level diameter (mm) of 600 black spruce seedlings in the 15 sampling plots (40 seedlings per plot) (Figure 1a,b). Sampling plots were distributed to include both classes of paludification (low to moderate, and high paludification) (Supplementary Materials). Five seedlings (two in CLAAG, two in CLAAG + plowing, and one in CLAAG + scarifier) were found dead in 2015 as a result of frost heaving. We continued to monitor the 595 remaining seedlings, characterizing microsites at the same time (Supplementary Materials). To this end, we determined (i) the degree of decomposition of the organic matter using the Von Post Scale [38]; (ii) the verticality of the seedlings (a vertical seedling is one whose inclination is within $\pm 30^{\circ}$ from the vertical; otherwise the seedling is deemed non-vertical [39]) and the position of seedling along the furrows formed by mechanical site preparation (Figure 1c); (iii) the depth (in cm) of planting by measuring the position of the collar with respect to ground level; iv) the existence of obstacles (stumps, rocks, etc.) near the seedlings; (v) the thickness (in cm) of the humus at the bottom of the furrows created by the scarifier or the plow, and (vi) the width (in cm) and the depth (in cm) of the furrows with respect to ground level. We also measured the distance (in cm) between the seedlings and the nearest ericaceous plant [19].

A parallel study followed the evolution in the vegetation (Ericaceae cover) in a set of 120 sampling plots (radius 11.28 m) randomly distributed across the cut-blocks (Figure 1a). Within these 400 m² plots, percent recovery of Ericaceae was measured in five 1 m² quadrats located in the north, east, south, west and center of each sampling plot.

2.3. Data Analysis

All analyses were conducted in the R software environment version 3.5.1 [40]. To test hypothesis (1) (availability of microsites), a non-parametric regression tree method was used (rpart, tree and mvpart packages of the R environment), in order to partition the data and identify the complex interactions among the silvicultural treatments, microtopography (slope and aspect), initial paludification conditions (post-CLAAG OLT) and the availability of microsites for seedling growth. The regression tree method, frequently used in soil science (e.g., [41,42]), works by binary splitting of the response variables into small homogeneous groups (terminal nodes) based on the numerical and categorical explanatory variables [43].

We used seedling height and diameter to calculate the relative growth rate in volume index (RGRV) [44]. The volume index (V) in cm³ of each seedling was determined using the equation for the volume of a cone:

$$V = \pi \times (D/2)^2 \times (H/3)$$
⁽¹⁾

where D is ground-level diameter (cm) and H is height (cm) of the seedlings. The relative growth rate was then calculated as:

$$RGRV = [In (V1) - In (V0)]/[t1 - t0]$$
(2)

where V1 and V0 are seedling volumes at time t1 (2015 growing season) and t0 (2014 growing season) [45].

To test hypothesis (2) (seedling growth), sixteen explanatory variables were incorporated in a general linear mixed model and underwent stepwise, backward-forward selection of variables and their interactions (all two-way and three-way interactions between variables) based on the Akaike Information Criterion (AIC) (stepAIC (), MASS packages of the R environment) to identify the best predictive model that explains seedling growth. The variables were assigned to five groups: (1) the "treatment" variables (scarifier, plow and CLAAG alone); (2) the "environmental conditions" variables, i.e., types of microsite exposed, microtopography (slope and aspect) and presence of competing species (planting density and distance from Ericaceae); (3) the "planting quality" variables (planting position, seedling verticality, planting depth); (4) the "initial paludification conditions" variables post-CLAAG [7]: class 1 (low to moderate paludification with post-CLAAG OLT \leq 40 cm) and class 2 (high paludification with post-CLAAG OLT > 40 cm) [7,46]; (5) "% OLT reduction" after each treatment calculated as:

% OLT reduction = (post-treatment OLT – post-CLAAG OLT)/(post-CLAAG OLT)
$$\times$$
 100% (3)

where a negative value indicates a reduction in OLT after mechanical site preparation, and a positive value indicates an increase. We used an analysis of variance (ANOVA) to evaluate the effect of the selected variables on RGRV; a Tukey's test (multicomp package in R) was used to compare treatments, the microsites and planting quality effects on RGRV. To test hypothesis (3) (causal relationships between variables), we used a path analysis (lavaan package in R) [47] to reveal the complex relationships among the explanatory variables and their effect on seedling growth and microsite availability. Also, to test hypothesis (4) (Abundance of Ericaceae), a multiple correspondence analysis (package FactoMineR) was applied to evaluate the relationships among the treatments, the types of microsite exposed and the presence of Ericaceae. Where necessary, data were transformed to follow a normal distribution, using $\alpha = 0.05$ as the significance level.


3. Results

3.1. Availability of Microsites

We identified five main types of microsite (Figure 2): clay, organic-clay mixture, clay-humic mixture, fibric and humic [6,48]. The regression tree analysis (Figure 3) shows that the availability of these microsites varied with the treatment and the post-CLAAG OLT class (\leq 40 cm vs. >40 cm). The "treatment" variable splits along a left branch (CLAAG) and a right branch (plow-scarifier), leading to two significantly different daughter nodes. The post-CLAAG OLT node then splits into two significantly different terminal nodes: where the OLT was less than 40 cm, the distribution of microsite types varied significantly with the treatment ($p \leq 0.05$). CLAAG treatment without MSP resulted in 70% fibric microsites, followed by 20% humic microsites, while organic-clay microsites failed to exceed 10%, and clay and clay-humic microsites were hardly exposed at all (<1%). With the scarifier treatment, about 30% of the microsites exposed were clay, followed by clay-humic (about 25%) and organic-clay (about 20%). Fibric and humic microsites had the lowest percentages (about 15% and 10% respectively)

25%) and organic-clay (about 20%). Fibric and humic microsites had the lowest percentages (about 15% and 10% respectively) on scarified plots. As for the plow, it exposed more humic microsites (40%) than other types, followed by clay-humic (20%), clay (~15%), organic-clay (~15%) and fibric (10%).

Where the OLT was greater than 40 cm, CLAAG barely exposed clay-humic microsites (<1%), but resulted in more fibric microsites (40%), followed by organic-clay (30%), clay-humic (15%) and clay (~15%). The scarifier exposed more microsites that were clay (~45%) or organic-clay (~35%) than the other types; next came fibric (~15%), humic (~5%) and clay-humic (~5%). Finally, the plow exposition of the function of the single w-40% parts were humin microsites (40%), and fibric (~15%), and fibric (10%).



Forests 2019, 10, x FOR PEER Figure 2. Main types of microsites found at the study site.

7 of 17

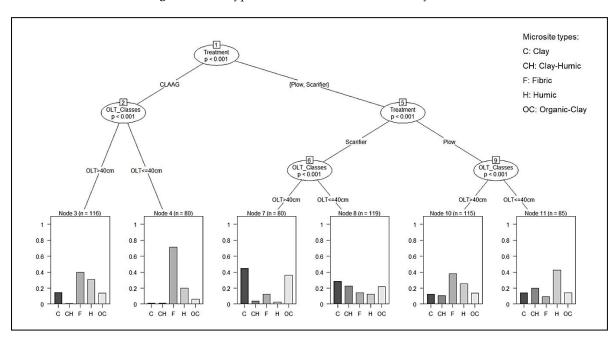


Figure 3. Percent microsites exposed by treatment and by post-CLAAG organic layer thickness (low to to moderate $OLT \leq 40$ cm and high $OLT \geq 40$ cm).

3.2. Willie the Oth was greater than 40 cm, CLAAG barely exposed clay-humic microsites (<1%), but resulted in more fibric microsites (40%) (Algorithm (15%)), algorithm (15%), algorithm (15%),

Where post-CLAAG OLT was low to moderate (≤40 cm), CLAAG without MSP yielded lower RGRV than the other two treatments, only if the percent reduction in OLT was under –20%. Above that threshold, growth in the CLAAG treatment decreased gradually as OLT increased (Figure 4). With the plow, seedling growth increased as the percent reduction in OLT increased (i.e., lower OLT).

3.2. Seedling Growth

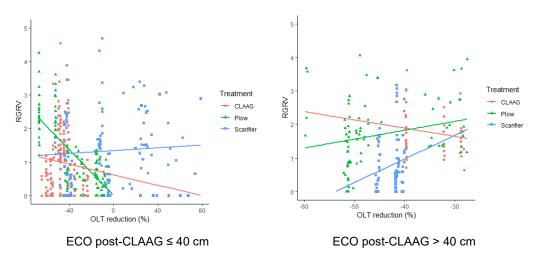
Overall, the stepwise selection and ANOVA results (Table 1) showed that seedling growth was significantly influenced by silvicultural treatments, planting position, microtopography (aspect), microsite type and planting position interaction, microsite type and planting depth interaction, percent reduction in OLT and OLT post-CLAAG interaction, planting depth and seedling verticality and the interaction among silvicultural treatments, post-CLAAG OLT and percent reduction in OLT, post-CLAAG OLT, percent reduction in the OLT and microtopography (Table 1). These variables and interactions were selected as part of the best mixed model ($R^2 = 0.497$, AIC = -136.859, the worst model had an AIC = -43.965) that had more effect on seedling growth (Table 1). "Planting density" Ford "for the percent were not selected because of their weak influence on growth. 8 of 17

seedlings/egrowitting as variables and interactions practicing by each vision the second a significant private the growith as better in N/NW and a significant private the growith as better in N/NW and a significant as seedling relative growth rate in volume index (RGRV). The mixed effect model

0			5	1 、		,
Senercei varhables and variables interaction	yy of	ANOV	Astesults	for the effect	t of selected	variables and F)
interactions on seedling relative growth		in vo	lume_ind 4.7219	ex (RGRV). 2.3610	The mixed 4.5835	effect model
explained 49.7% and the waristion in RGRV	<i>.</i>	4	4.9752	1.2438	2.4147	0.048
Aspect		-6	6.7586	1.1264	2.1868	0.043
Selected Nariables and Nariables Micriniteractions depth	Df	${}^{1}_{4}$ Sum		Iean ^{0,9601} 1.2325	<i>F-Value</i> 2.4316	<i>p</i> -Value (>F)
OLT reduction × OLT post-CLAAG Planting depth × Seedling verticality Treatment R DLTBSPOEIAIOD × OLT reduction				$2.3610_{2.1480}^{3.6261}\\1.2438_{550}^{88550}$	$4.5835_{4.1701}$ 2.4747_{40}	$\begin{array}{c} 0.0108 \\ 0.042 \\ 0.042 \\ 0.04801 \end{array}$
OLT: organts a thickness; CLAAG: ca	ar e ful I	logging	abound ad	l lah264 rowth	1. Zignificance	at p ≤0.043.
Microsite type × Planting position	16	15.3		0.9601	1.8640	0.021

Table 1. edisting of the variables and interactions selected by stepwise (backward-forward selections)

Without is dependent of the period of the p



 $\label{eq:production} Figure 4.4 Effect of situical threatments on the solution of the section of the section$

Where post-CLAAG OLT was high (>40 cm) (Figure 4), seedling growth was better overall with the plow and scarifier than CLAAG treatment without MSP. Indeed, with the plow and scarifier, seedling growth increased gradually as the percent reduction in OLT decreased. The opposite was observed for CLAAG treatment without MSP.

The effect of microsite type on growth was significant only in combination with the planting position and depth. RGRV was generally better on clay microsites, especially at planting positions 1, 4 and 5 (Figure 5a). Linear regression (Figure 5b) showed that when the seedling collar was at ground level (depth = 0 cm), growth was better on clay, organic-clay and fibric microsites. When the collar was above ground level, growth was better on clay microsites. As the collar approached 10 cm below ground level, clay microsites showed the lowest growth response. 9 of 17

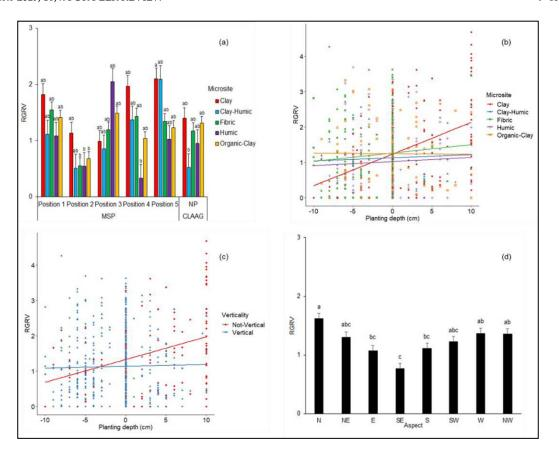
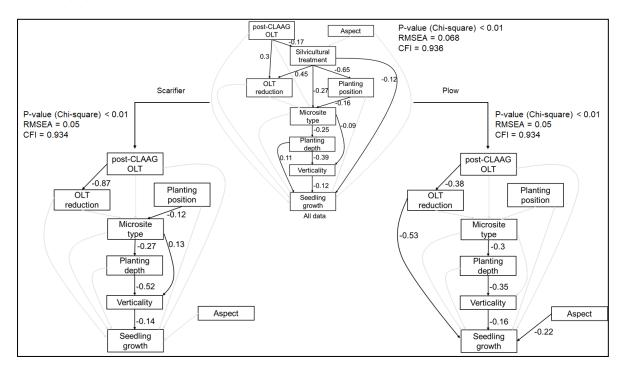


Figure 5: (a) Drittlerneem interview of the interview of

3.3. PathOvalyeisalts Gevealted assignific an iddeet of seeding Great deality on RGRV. The effect varied with planting depth for non-vertical seedlings (Table 1). When planting depth was more than 3 cm The path analysis (Figure 6) showed that the direct correlations between seedling growth and below ground level, growth was better with non-vertical seedlings. Within vertically planted seedlings the following variables — post-CLAAG OLL of teduction, planting and plowed conditions. growth, which was better in N. NW and W. orientations that with SE (Figure 5c). Finally, aspect had a significant effect on type — did not appear to be significant. This was true for both the scarified and plowed conditions. growth, which was better in N. NW and W. orientations than with SE (Figure 5c). The effect of post-CLAAG OLI on % OLI reduction was greater in plots treated with the scarifier than in those treated with the plow (Figure 6). Treatment directly and significantly influenced OLT reduction, planting position, microsite type and seedling growth. We observed direct, significant correlations between planting position and types of microsites exposed. At locations treated with the scarifier, microsite type was linked with planting depth and seedling verticality (Figure 6). The coefficients for these correlations were higher under the conditions created by the scarifier than under those created by the plow. Lastly, we noted a direct correlation between seedling verticality. The direct correlation depth and seedling verticality, we noted a direct correlation between seedling were for the scarifier than under those created by the plow. Lastly, we noted a direct correlation between seedling growth, planting depth and seedling verticality. The direct of aspect on the seedling verticality. The direct of aspect on the seedling verticality were a direct correlation between seedling the correlation were higher under the conditions created by the scarifier than under those created by the plow. Lastly, we noted a direct correlation bet

3.3. Path Analysis and Correlations among Variables Influencing Growth

The path analysis (Figure 6) showed that the direct correlations between seedling growth and the following variables-post-CLAAG OLT, % OLT reduction, planting position and microsite type-did not appear to be significant. This was true for both the scarified and plowed conditions. Forests **2019**, 10, \times FORPEER REVIEW 10 of 17



Figures Path analysis summarizing the direct and indirect correlations influencing seedling growth, as expressed by their relative growth rate in value index. The analysis was pertamented and of the adata.combhicerlanarton.theseartifien.(left).and.phow(tright).separately The variables includer account tbor550%ophthey ancientity Dankeran anows in the interpretation of the number describes and the second s arrowischesserfizientspresentigenberinduneesesentspreading. The parameters used to fit the nroadelsweeetherRootMean SquarecErrorofApproximation(KMSEA) have the Comparative Fithedex (CFF)) ODET or san i clove it thickness SCAACC: aurefullogs in ground dedune construction.

3.4. Pbst affast information was greater in plots treated with the scarifier

5.4. **PORTURNATING DEPENDENCIAL ON** % OLLI reduction was greater in plots treated with the scarifier than in those treated with the plow (Figure 6). Treatment directly and significantly influenced OLT The first two axes of the multiple correspondence analysis (Figure 7) explained 36,9% of the reduction, planting position, microsite type and seedling growth. We observed direct, significant variability in the data. *Vaccinium* species were closely associated with conditions created by the plow correlations between planting position and types of microsites exposed. At locations treated with the and humic microsite, but showed little association with clay microsites. *Rhododendron* was associated scarifier, microsite type was linked with planting depth and seedling verticality. The path analysis more with CLAAG without, MSP, and with fibric microsites; they were scarce on organic-clay and also revealed a direct, significant link between planting depth and seedling verticality (Figure 6), clay-humic microsites. *Kalmia* was associated with the MSP-treated plots, in particular those that had the coefficients for these correlations were higher under the conditions created by the scarifier than been scarified, as well as with organic-clay and clay-humic microsites. *Kalmia* was less associated under those created by the plow. Lastly, we noteed a direct correlation between seedling growth, planting depth and seedling verticality. The direct influence of aspect on seedling growth was significant only closely associated with the clay microsites, a large proportion of which were exposed by the scarifier in plots treated with the plow. (Figure 7).

3.4. Post-Planting Ericaceae Cover

The first two axes of the multiple correspondence analysis (Figure 7) explained 36.9% of the variability in the data. Vaccinium species were closely associated with conditions created by the plow and humic microsites, but showed little association with clay microsites. Rhododendron was associated more with CLAAG without MSP, and with fibric microsites; they were scarce on organic-clay and clay-humic microsites. Kalmia was associated with the MSP-treated plots, in particular those that had been scarified, as well as with organic-clay and clay-humic microsites. Kalmia was less associated with CLAAG without MSP and with fibric microsites. Lastly, none of the Ericaceae species were closely associated with the clay microsites, a large proportion of which were exposed by the scarifier (Figure 7). *Forests* **2019**, *10*, × FOR PEER REVIEW

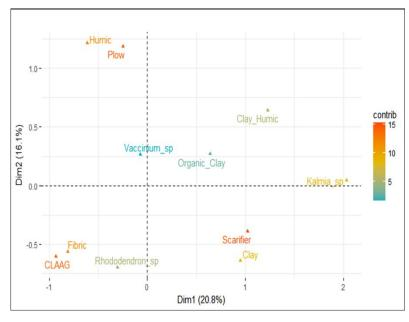


Figure 7: Multiple correspondence analysis summarizing the relationships among Ericaceae cover, silvicultural utradiments analypety of analysis summarizing the relationships among Ericaceae cover, silvicultural utradiments analypety of an experiment of the second seco

4. Discussion

4. Discussion

4.1. Availability of Microsites

4.1. Apailability of Microsites and the scarifier exposed more clay microsites, mixed (clay-humic, organicgenieren Uneviteratand autrinetexisberganiechumistereitesitestel (crompaned, willarthe annergipmensules bad finite middly binder and and solar a picture with a second s MSP niener were au vival and spy the increase of the set availability seand improved in the contrivior while red using interange give an antition shift a shift and shift and shift a shift and shift a shift feetility 2 inter 50 and makes on the price of the provided in the price of the pri reporter 425,25,50 but and assing operationsel 5657 dial cost transferring the states of the states withaytal Bristernite dog these bisching that 1252%. Anthe names of the sortexast it fall as a ward of protecting south in page of the the the state of the second to specifing something converting the second state of the second favolPartic Loss CaPAZ given incluer and the relative affective according to the second provided in the second secon misconitest Where post-CLAAG OLT was low to moderate (≤40 cm), the scarifier exposed more clay and mised price of the interplantice plantice plantice plantice of the instruction of the plantice of the plan exprising humismis over the presence of the pr and scaxt and planet innerosact on medium land, burger plate place have a spectra planet of the source of the sour ention reachange cape of the indication of the second state of the shopports in the second s to inWhere the stall-Acadio PErcharged eap Aliemanther equilities was a more referctiven than the plowing asplaing microsites and we want growth. The plow exposed more fibric microsites with a low nutrient contextities offestice pressover limited by the grant the limited by the sense in t the delay organisites compasing to geolam minosites (about 450%) and mixed meansately which are also also also (about 135%) to the automatic as a first the statistical and the second states and the second s thstproductivityiok black up tuge plantating in polular indervision and the discover and th microsites (about 35%). Our results support those of earlier studies that demonstrated how scarifiers can increase the productivity of black spruce plantations in paludified environments [8,56,57]. The discs of the T26 scarifier are 1.35 m in diameter; they thus can reach the deep mineral horizons and mix them with the organic material.

scarifier are 1.35 m in diameter; they thus can reach the deep mineral horizons and mix them with the organic material.

4.2. Seedling Growth

Seedling growth depended on several variables and the interactions among them. In general, and as reported elsewhere [56,58], CLAAG with MSP resulted in greater growth than CLAAG alone. On sites where post-CLAAG OLT was low to moderate, seedling growth was better with plowing than with the two other treatments. However, growth diminished as the percent reduction in OLT approached 0. At sites where the reductions in OLT were large, microsites favourable to seedling growth—in particular, humic, clay, and mixed microsites—were exposed by the plow. But at sites where the reductions in OLT were the organic layer was less disturbed), the number of microsites favourable to seedling growth that were exposed was small, because of the plow's ineffectiveness in disturbing the thick organic layer [16,24,59].

In plots treated with the scarifier, seedling growth increased gradually despite OLT accumulation. Indeed, the mounds built up on either side of the furrows by the scarifier exposes many mineral and organic-mineral microsites [7] that may favour seedling growth in the short term [24]. Generally, such planting conditions are not recommended on non-paludified sites, because of their instability and the high risk of drying out [25,26], which could affect seedling growth negatively in the long term [17,60,61].

We found that seedling growth was better on clay microsites than on other types of microsites in almost all planting positions. At this early stage of growth, access to light and water is more critical than access to other resources. While light levels are not an issue for regeneration on recently cut areas in paludified forests, access to water is better on clay microsites that are exposed at the surface (disturbed clay), since these have a high water-retention capacity [62,63] compared to other types of microsites. However, planting in bare, undisturbed clay soil entails a high risk of root asphyxiation caused by the stagnation of the water on the surface, especially in depressions [9,64–66]. We also observed that seedlings planted with the collar below ground level (planting depth < 0 cm) showed poor growth on clay microsites but better growth on organic-clay microsites. In the presence of organic material or on organic-mineral microsites, deep planting provides better access to water at greater depths and stimulates the expansion of the initial roots and growth of adventitious roots [14,67,68].

Seedlings that were planted vertically grew steadily, regardless of planting depth, whereas among the seedlings that were not planted vertically, growth increased gradually as planting depth decreased. Below the planting depth of -3 cm, a common practice in eastern Canada, the growth of the vertical seedlings was greater than the non-vertical seedlings. The advantage of the non-vertical seedlings above this threshold was probably the result of the growth of adventitious roots in contact with the moist soil [69,70].

Seedlings planted on northern slopes generally grew better than those planted on southern slopes. The reason, we believe, is that northern slopes are less exposed to solar radiation and so remain wetter than southern slopes [71,72]. However, the influence of aspect on seedling growth varies from one site to another and depends on several factors, notably site topography, OLT, and the degree of disturbance of the organic layer [7,71].

4.3. Relationships among the Variables That Influence Seedling Growth

The path analysis showed that on paludified sites, the effectiveness of silvicultural treatments was significantly correlated with post-CLAAG OLT; this variable determines the direct [7] and the indirect influence of treatments on other environmental variables and, ultimately, on seedling growth [25,50,52]. The characteristics of the equipment and the penetration depth of the discs probably explain the observed differences between the MSP methods that we tested (Figure 6; [25,50]). The path analysis also revealed close relationships between the planting depth and the verticality of the seedlings, which supports the importance of planting quality. Lastly, our results show how planting location, with

regard to aspect at the microtopographic scale, can be decisive for seedlings when a site is mechanically prepared with a plow [7,59].

4.4. Abundance of Ericaceae

The presence and distribution of Ericaceae after planting are highly correlated with post-disturbance environmental conditions, and with site fertility in particular [73–75]. These relationships were clearly present on the experimental site; we found that *Vaccinium* was more abundant on humus-rich plowed sites; *Rhododendron* was more abundant in the control plots, characterized by fibric organic material; and *Kalmia* was closely associated with microsites having high proportions of organic-clay and clay-humic mixtures. Ericaceae were less abundant on microsites with a high clay content, which are less fertile than humic or mixed sites. Also, and contrary to what we had hypothesized, our results did not show any significant relationship between the abundance of Ericaceae and the short-term growth of the seedlings (three growing seasons). We conclude that scarification and plowing reduced the Ericaceae cover sufficiently to limit their direct and indirect interference with planted seedlings [18,28].

5. Conclusions and Implications for Forest Management

Although the selected model explained a significant portion of the seedling growth variability (49.7%), other factors that we have not studied are significantly influential, as 50% of the variability remains unexplained. Nevertheless, our study confirms that the use of MSP to disturb paludified soils is effective in establishing a productive regeneration cohort in eastern Canada [9,17,18]. MSP with a plow provided the best growth in areas with low to moderate post-CLAAG OLT (\leq 40 cm). However, the scarifier performed better in areas with post-CLAAG OLT greater than 40 cm. To ensure successful establishment of plantations on these sites, it is therefore essential to distinguish between those that are slightly or moderately paludified and those that are highly paludified. Doing so will make it possible to choose the right MSP treatments and expose more microsites that are conducive to seedling establishment. MSP also enables adequate control over Ericaceae in the short term; reinvasion of the microsites over the medium and long terms remains to be documented. During planting operations, preference should be given to clay and mixed (organic-clay and clay-humic) microsites so as to ensure sufficient availability of water and nutrients. On clay microsites, seedlings should be planted fairly shallow, so as to stimulate the appearance of adventitious roots near the surface and thus give the seedlings better access to the resources (water and nutrients) available in the soil.

Supplementary Materials: The following are available online at http://www.mdpi.com/1999-4907/10/8/670/s1, Table S1: Number of monitored microsites and seedlings according to paludification classes.

Author Contributions: Conceptualization, M.H., O.V., N.T. and N.J.F.; methodology and formal analysis, M.H.; supervision, O.V. and N.T.; writing—original draft preparation, M.H.; writing—review and editing, M.H., O.V., N.T., N.J.F., and Y.B.

Funding: This project was made possible with funding provided by NSERC (Natural Sciences and Engineering Research Council of Canada), the NSERC-UQAT-UQAM Chair in Sustainable Forest Management, and Tembec Inc, in collaboration with the Ministère des Forêts, de la Faune et des Parcs du Québec (MFFPQ), through both its regional office and the Direction de la recherche forestière (former employer of N.T.).

Acknowledgments: We thank Tembec Inc and the Direction de la recherche forestière (MFFPQ) for their collaboration; the Laboratoire de chimie organique et inorganique of MFFPQ for soil analyses; and Julie Arseneault (UQAT) for her technical assistance.

Conflicts of Interest: The authors declare no conflict of interest.

References

- 1. Rossi, S.; Cairo, E.; Krause, C.; Deslauriers, A. Growth and basic wood properties of black spruce along an alti-latitudinal gradient in Quebec, Canada. *Ann. For. Sci.* **2015**, *72*, 77–87. [CrossRef]
- 2. Kurz, W.A.; Shaw, C.H.; Boisvenue, C.; Stinson, G.; Metsaranta, J.; Leckie, D.; Dyk, A.; Smyth, C.; Neilson, E.T. Carbon in Canada's boreal forest—A synthesis. *Environ. Rev.* **2013**, *21*, 260–292. [CrossRef]
- 3. Munson, A.D.; Timmer, V.R. Site-specific growth and nutrition of planted Piceamariana in the Ontario Clay Belt.: I. Early performance. *Can. J. For. Res.* **1989**, *19*, 162–170. [CrossRef]
- 4. Harper, K.; Boudreault, C.; DeGrandpré, L.; Drapeau, P.; Gauthier, S.; Bergeron, Y. Structure, composition, and diversity of old-growth black spruce boreal forest of the Clay Belt region in Quebec and Ontario. *Environ. Rev.* **2003**, *11*, S79–S98. [CrossRef]
- 5. Siren, G. The development of Spruce forest on raw humus sites in northern Finland and its ecology. *Acta For. Fenn.* **1955**, *62*, 1–408. [CrossRef]
- 6. Canadian Agricultural Services Coordinating Committee; Soil Classification Working Group; National Research Council Canada; Agriculture and Agri-Food Canada; Research Branch. *The Canadian System of Soil Classification*; NRC Research Press: Ottawa, ON, Canada, 1998; ISBN 978-0-660-17404-4.
- 7. Henneb, M.; Valeria, O.; Fenton, N.J.; Thiffault, N.; Bergeron, Y. Mechanical site preparation: Key to microsite creation success on Clay Belt paludified sites. *For. Chron.* **2015**, *91*, 187–196. [CrossRef]
- Fenton, N.; Lecomte, N.; Légaré, S.; Bergeron, Y. Paludification in black spruce (*Picea mariana*) forests of eastern Canada: Potential factors and management implications. *For. Ecol. Manag.* 2005, 213, 151–159. [CrossRef]
- 9. Lavoie, M.; Paré, D.; Fenton, N.; Groot, A.; Taylor, K. Paludification and management of forested peatlands in Canada: A literature review. *Environ. Rev.* **2005**, *13*, 21–50. [CrossRef]
- Jutras, S.; Bégin, J.; Plamondon, A.P.; Hökkä, H. Draining an unproductive black spruce peatland stand: 18-year post-treatment tree growth and stand productivity estimation. *For. Chron.* 2007, *83*, 723–732. [CrossRef]
- 11. Bergeron, Y.; Drapeau, P.; Gauthier, S.; Lecomte, N. Using knowledge of natural disturbances to support sustainable forest management in the northern Clay Belt. *For. Chron.* **2007**, *83*, 326–337. [CrossRef]
- 12. Salemaa, M.; Derome, J.; Nöjd, P. Response of boreal forest vegetation to the fertility status of the organic layer along a climatic gradient. *Boreal Environ. Res.* **2008**, *13*, 48–66.
- 13. Gower, S.T.; McMurtrie, R.E.; Murty, D. Aboveground net primary production decline with stand age: Potential causes. *Trends Ecol. Evol.* **1996**, *11*, 378–382. [CrossRef]
- 14. Prescott, C.E.; Maynard, D.G.; Laiho, R. Humus in northern forests: Friend or foe? *For. Ecol. Manag.* 2000, 133, 23–36. [CrossRef]
- 15. Simard, M.; Lecomte, N.; Bergeron, Y.; Bernier, P.Y.; Paré, D. Forest Productivity Decline Caused by Successional Paludification of Boreal Soils. *Ecol. Appl.* **2007**, *17*, 1619–1637. [CrossRef] [PubMed]
- 16. Prévost, M. Effets du scarifiage sur les propriétés du sol et l'ensemencement naturel dans une pessière noire à mousses de la forêt boréale québécoise. *Can. J. For. Res.* **1996**, *26*, 72–86. [CrossRef]
- 17. Prévost, M.; Dumais, D. Croissance et statut nutritif de marcottes, de semis naturels et de plants d'épinette noire à la suite du scarifiage: Résultats de 10 ans. *Can. J. For. Res.* **2003**, *33*, 2097–2107. [CrossRef]
- 18. Thiffault, N.; Titus, B.D.; Munson, A.D. Black spruce seedlings in a Kalmia–Vaccinium association: Microsite manipulation to explore interactions in the field. *Can. J. For. Res.* **2004**, *34*, 1657–1668. [CrossRef]
- 19. Thiffault, N.; Picher, G.; Auger, I. Initial distance to Kalmia angustifolia as a predictor of planted conifer growth. *New For.* **2012**, *43*, 849–868. [CrossRef]
- Thiffault, N.; Fenton, N.J.; Munson, A.D.; Hébert, F.; Fournier, R.A.; Valeria, O.; Bradley, R.L.; Bergeron, Y.; Grondin, P.; Paré, D.; et al. Managing Understory Vegetation for Maintaining Productivity in Black Spruce Forests: A Synthesis within a Multi-Scale Research Model. *Forests* 2013, 4, 613–631. [CrossRef]
- 21. Thiffault, N.; Titus, B.D.; Munson, A.D. Silvicultural options to promote seedling establishment on Kalmia–Vaccinium-dominated sites. *Scand. J. For. Res.* 2005, 20, 110–121. [CrossRef]
- 22. Mallik, A.U. Ecology of a forest weed of Newfoundland: Vegetative regeneration strategy of Kalmia angustifolia. *Can. J. Bot.* **1993**, *71*, 161–166. [CrossRef]
- 23. Hébert, F.; Thiffault, N. The Biology of Canadian Weeds. 146. Rhododendron groenlandicum (Oeder) Kron and Judd. *Can. J. Plant Sci.* 2011, *91*, 725–738. [CrossRef]

- Lafleur, B.; Paré, D.; Fenton, N.J.; Bergeron, Y. Growth and nutrition of black spruce seedlings in response to disruption of Pleurozium and Sphagnum moss carpets in boreal forested peatlands. *Plant Soil* 2011, 345, 141–153. [CrossRef]
- 25. Sutton, R.F. Mounding site preparation: A review of European and North American experience. *New For.* **1993**, *7*, 151–192. [CrossRef]
- 26. Sutherland, B.; Foreman, F.F. Black spruce and vegetation response to chemical and mechanical site preparation on a boreal mixedwood site. *Can. J. For. Res.* **2000**, *30*, 1561–1570. [CrossRef]
- Smith, C.K.; Coyea, M.R.; Munson, A.D. Soil Carbon, Nitrogen, and Phosphorus Stocks and Dynamics under Disturbed Black Spruce Forests. *Ecol. Appl.* 2000, 10, 775–788. [CrossRef]
- 28. Yamasaki, S.H.; Fyles, J.W.; Titus, B.D. Interactions among Kalmia angustifolia, soil characteristics, and the growth and nutrition of black spruce seedlings in two boreal Newfoundland plantations of contrasting fertility. *Can. J. For. Res.* **2002**, *32*, 2215–2224. [CrossRef]
- Mallik, A.U. Conifer Regeneration Problems in Boreal and Temperate Forests with Ericaceous Understory: Role of Disturbance, Seedbed Limitation, and Keytsone Species Change. Crit. Rev. Plant Sci. 2003, 22, 341–366. [CrossRef]
- 30. Bradley, R.L.; Titus, B.D.; Fyles, J.W. Nitrogen acquisition and competitive ability of Kalmia angustifolia L., paper birch (Betula papyrifera Marsh.) and black spruce (*Picea mariana* (Mill.) B.S.P.) seedlings grown on different humus forms. *Plant Soil* **1997**, *195*, 209–220. [CrossRef]
- 31. Saucier, J.P.; Robitaille, A.; Grondin, P. Cadre bioclimatique du Québec. In *Manuel de Foresterie*; Multimondes: Montréal, QC, Canada, 2009; pp. 186–205.
- 32. Veillette, J.J. Evolution and paleohydrology of glacial Lakes Barlow and Ojibway. *Quat. Sci. Rev.* **1994**, *13*, 945–971. [CrossRef]
- 33. Environment and Climate Change Canada. Canadian Climate Normals. Available online: http://climate. weather.gc.ca/climate_normals/index_e.html (accessed on 25 March 2018).
- Laamrani, A.; Valeria, O.; Cheng, L.Z.; Bergeron, Y.; Camerlynck, C. The use of ground penetrating radar for remote sensing the organic layer—Mineral soil interface in paludified boreal forests. *Can. J. Remote Sens.* 2013, 39, 74–88. [CrossRef]
- 35. Laamrani, A.; Valeria, O.; Fenton, N.; Bergeron, Y. Landscape-Scale Influence of Topography on Organic Layer Accumulation in Paludified Boreal Forests. *For. Sci.* **2014**, *60*, 579–590. [CrossRef]
- 36. Groot, A.; Lussier, J.-M.; Mitchell, A.K.; MacIsaac, D.A. A silvicultural systems perspective on changing Canadian forestry practices. *For. Chron.* **2005**, *81*, 50–55. [CrossRef]
- 37. ESRI. ArcGIS Desktop: Release 10.4; Environmental Systems Research Institute: Redlands, CA, USA, 2015.
- 38. Stanek, W.; Silc, T. Comparisons of Four Methods for Determination of Degree of Peat Humification (decomposition) with Emphasis on the Von Post Method. *Can. J. Soil Sci.* **1977**, *57*, 109–117. [CrossRef]
- 39. MFFP (Ministère des Forêts, de la Faune et des Parcs). *Qualité des Plantations—Guide de L'évaluateur;* Gouvernement du Québec, Direction de L'aménagement et de L'environnement Forestiers: Quebec City, QC, Canada, 2016; 35p. Available online: https://mffp.gouv.qc.ca/publications/forets/connaissances/guideevaluateur-qualite-plantations.pdf (accessed on 1 June 2018).
- 40. R Core Team. *R: A Language and Environment for Statistical Computing;* R Fondation for Statistical Computing: Vienna, Austria, 2018.
- 41. Johnson, K.D.; Scatena, F.N.; Johnson, A.H.; Pan, Y. Controls on soil organic matter content within a northern hardwood forest. *Geoderma* **2009**, *148*, 346–356. [CrossRef]
- 42. Häring, T.; Dietz, E.; Osenstetter, S.; Koschitzki, T.; Schröder, B. Spatial disaggregation of complex soil map units: A decision-tree based approach in Bavarian forest soils. *Geoderma* **2012**, *185–186*, 37–47. [CrossRef]
- 43. De'ath, G.; Fabricius, K.E. Classification and Regression Trees: A Powerful yet Simple Technique for Ecological Data Analysis. *Ecology* **2000**, *81*, 3178–3192. [CrossRef]
- 44. Avery, T.E.; Burkhart, H.E. *Forest Measurements*, 5th ed.; Waveland Press Inc.: Long Grove, IL, USA, 2015; ISBN 978-1-4786-2974-0.
- 45. Margolis, H.A.; Brand, D.G. An ecophysiological basis for understanding plantation establishment. *Can. J. For. Res.* **1990**, *20*, 375–390. [CrossRef]
- Mansuy, N.; Valeria, O.; Laamrani, A.; Fenton, N.; Guindon, L.; Bergeron, Y.; Beaudoin, A.; Légaré, S. Digital mapping of paludification in soils under black spruce forests of eastern Canada. *Geoderma Reg.* 2018, 15, e00194. [CrossRef]

- 47. Rosseel, Y. lavaan: An R Package for Structural Equation Modeling. J. Stat. Softw. 2012, 48, 1–36. [CrossRef]
- 48. Kögel-Knabner, I.; Guggenberger, G.; Kleber, M.; Kandeler, E.; Kalbitz, K.; Scheu, S.; Eusterhues, K.; Leinweber, P. Organo-mineral associations in temperate soils: Integrating biology, mineralogy, and organic matter chemistry. *J. Plant Nutr. Soil Sci.* **2008**, *171*, 61–82. [CrossRef]
- 49. Prévost, M. Effets du scarifiage sur les propriétés du sol, la croissance des semis et la compétition: Revue des connaissances actuelles et perspectives de recherches au Québec. *Ann. Sci. For.* **1992**, *49*, 277–296. [CrossRef]
- 50. Örlander, G.; Gemmel, P.; Hunt, J. *Site Preparation: A Swedish Overview*; FRDA: Victoria, BC, Canada, 1990; Volume 61.
- 51. Cole, E.C.; Newton, M.; Youngblood, A. Regenerating white spruce, paper birch, and willow in south-central Alaska. *Can. J. For. Res.* **1999**, *29*, 993–1001. [CrossRef]
- 52. Löf, M.; Dey, D.C.; Navarro, R.M.; Jacobs, D.F. Mechanical site preparation for forest restoration. *New For.* **2012**, *43*, 825–848. [CrossRef]
- 53. Harvey, B.; Brais, S. Effects of mechanized careful logging on natural regeneration and vegetation competition in the southeastern Canadian boreal forest. *Can. J. For. Res.* **2002**, *32*, 653–666. [CrossRef]
- 54. Wershaw, R. Model for Humus in Soils and Sediments. Environ. Sci. Technol. 1993, 27, 814–816. [CrossRef]
- 55. Binkley, D.; Fisher, R. *Ecology and Management of Forest Soils*; John Wiley & Sons: New York, NY, USA, 2012; ISBN 978-1-118-42232-8.
- Lecomte, N.; Simard, M.; Bergeron, Y. Effects of fire severity and initial tree composition on stand structural development in the coniferous boreal forest of northwestern Québec, Canada. *Écoscience* 2006, 13, 152–163. [CrossRef]
- 57. Lecomte, N.; Bergeron, Y. Successional pathways on different surficial deposits in the coniferous boreal forest of the Quebec Clay Belt. *Can. J. For. Res.* **2005**, *35*, 1984–1995. [CrossRef]
- 58. Lafleur, B.; Paré, D.; Fenton, N.J.; Bergeron, Y. Do harvest methods and soil type impact the regeneration and growth of black spruce stands in northwestern Quebec? *Can. J. For. Res.* **2010**, *40*, 1843–1851. [CrossRef]
- 59. Von der Gönna, M.A. *Fundamentals of Mechanical Site Preparation;* British Columbia Ministry of Forests: Victoria, BC, Canada, 1992.
- 60. Sutinen, R.; Pänttäjä, M.; Teirilä, A.; Sutinen, M.-L. Effect of mechanical site preparation on soil quality in former Norway spruce sites. *Geoderma* **2006**, *136*, 411–422. [CrossRef]
- 61. Närhi, P.; Gustavsson, N.; Sutinen, M.-L.; Mikkola, K.; Sutinen, R. Long-term effect of site preparation on soil quality in Tuntsa, Finnish Lapland. *Geoderma* **2013**, *192*, 1–6. [CrossRef]
- 62. Bruand, A.; Tessier, D. Water retention properties of the clay in soils developed on clayey sediments: Significance of parent material and soil history. *Eur. J. Soil Sci.* **2000**, *51*, 679–688. [CrossRef]
- 63. Boivin, P.; Garnier, P.; Tessier, D. Relationship between Clay Content, Clay Type, and Shrinkage Properties of Soil Samples. *Soil Sci. Soc. Am. J.* **2004**, *68*, 1145–1153. [CrossRef]
- 64. Bergsten, U.; Goulet, F.; Lundmark, T.; Löfvenius, M.O. Frost heaving in a boreal soil in relation to soil scarification and snow cover. *Can. J. For. Res.* **2001**, *31*, 1084–1092. [CrossRef]
- 65. de Chantal, M.; Leinonen, K.; Ilvesniemi, H.; Westman, C.J. Combined effects of site preparation, soil properties, and sowing date on the establishment of Pinus sylvestris and Picea abies from seeds. *Can. J. For. Res.* **2003**, *33*, 931–945. [CrossRef]
- Lavoie, M.; Paré, D.; Bergeron, Y. Relationships between microsite type and the growth and nutrition of young black spruce on post-disturbed lowland black spruce sites in eastern Canada. *Can. J. For. Res.* 2007, 37, 62–73. [CrossRef]
- 67. DesRochers, A.; Gagnon, R. Erratum: Is ring count at ground level a good estimation of black spruce age? *Can. J. For. Res.* **1997**, *27*, 1703. [CrossRef]
- 68. Krause, C.; Morin, H. Adventive-root development in mature black spruce and balsam fir in the boreal forests of Quebec, Canada. *Can. J. For. Res.* **2005**, *35*, 2642–2654. [CrossRef]
- 69. LeBarron, R.K. Adjustment of Black Spruce Root Systems to Increasing Depth of Peat. *Ecology* **1945**, *26*, 309–311. [CrossRef]
- 70. Pernot, C.; Thiffault, N.; DesRochers, A. Influence of Root System Characteristics on Black Spruce Seedling Responses to Limiting Conditions. *Plants* **2019**, *8*, 70. [CrossRef]
- Laamrani, A.; Valeria, O.; Fenton, N.; Bergeron, Y.; Cheng, L.Z. The role of mineral soil topography on the spatial distribution of organic layer thickness in a paludified boreal landscape. *Geoderma* 2014, 221–222, 70–81. [CrossRef]

- 72. McCune, B. Improved estimates of incident radiation and heat load using non- parametric regression against topographic variables. *J. Veg. Sci.* 2007, *18*, 751–754. [CrossRef]
- 73. Økland, T. Vegetation-Environment Relationships of Boreal Spruce Forests in Ten Monitoring Reference Areas in Norway; Botanical Garden and Museum, University of Oslo: Oslo, Norway, 1996; Volume 22, pp. 1–349.
- 74. Nguyen-Xuan, T.; Bergeron, Y.; Simard, D.; Fyles, J.W.; Paré, D. The importance of forest floor disturbance in the early regeneration patterns of the boreal forest of western and central Quebec: A wildfire versus logging comparison. *Can. J. For. Res.* **2000**, *30*, 1353–1364. [CrossRef]
- 75. Thiffault, N.; Grondin, P.; Noël, J.; Poirier, V. Ecological gradients driving the distribution of four Ericaceae in boreal Quebec, Canada. *Ecol.* 2015, *5*, 1837–1853. [CrossRef] [PubMed]



© 2019 by the authors. Licensee MDPI, Basel, Switzerland. This article is an open access article distributed under the terms and conditions of the Creative Commons Attribution (CC BY) license (http://creativecommons.org/licenses/by/4.0/).